# APP-MODIFIED BITUMEN ROOFING MEMBRANE

**INSTALLATION: TORCH APPLIED** 



Low-slope roofing membrane installed using a propane torch and consisting of an APP-modified bitumen cap sheet and base sheet.



The Asphalt Roofing Manufacturers Association (ARMA) is a trade association representing North America's asphalt roofing manufacturing companies and their raw material suppliers. The association includes the majority of North American manufacturers of asphalt shingles and asphalt low slope roof membrane systems. Information that ARMA gathers on modern asphalt roofing materials and practices is provided to building and code officials, as well as regulatory agencies and allied trade groups. Committed to advances in the asphalt roofing industry, ARMA is proud of the role it plays in promoting asphalt roofing to those in the building industry and to the public.

ARMA's vision and mission is to be an association committed to the long-term sustainability of the asphalt roofing industry and to advocate and advance the interests of the asphalt roofing industry by leveraging the collective expertise of its members.





Page 2 of 11

## APP-MODIFIED BITUMEN ROOFING MEMBRANE

INSTALLATION: TORCH APPLIED

According to ISO 14025

This declaration is an environmental product declaration (EPD) in accordance with ISO 14025. EPDs rely on Life Cycle Assessment (LCA) to provide information on a number of environmental impacts of products over their life cycle. Exclusions: EPDs do not indicate that any environmental or social performance benchmarks are met, and there may be impacts that they do not encompass. LCAs do not typically



address the site-specific environmental impacts of raw material extraction, nor are they meant to assess human health toxicity. EPDs can complement but cannot replace tools and certifications that are designed to address these impacts and/or set performance thresholds – e.g. Type 1 certifications, health assessments and declarations, environmental impact assessments, etc. Accuracy of Results: EPDs regularly rely on estimations of impacts, and the level of accuracy in estimation of effect differs for any particular product line and reported impact. Comparability: EPDs are not comparative assertions and are either not comparable or have limited comparability when they cover different life cycle stages, are based on different product category rules or are missing relevant environmental impacts. EPDs from different programs may not be comparable.

PROGRAM OPERATOR	UL Environment					
DECLARATION HOLDER	sphalt Roofing Manufacturers Association (ARMA)					
DECLARATION NUMBER	4787168709.101.1	787168709.101.1				
DECLARED PRODUCT	APP-Modified Bitumen Roofing Mem	brane (Installation: Torch Applied)				
REFERENCE PCR	ASTM: Asphalt shingles, built-up and	I modified bituminous membrane roofing. 2014				
DATE OF ISSUE	October 28, 2016					
PERIOD OF VALIDITY	5 Years					
	Product definition and information ab	oout building physics				
	Information about basic material and	the material's origin				
	Description of the product's manufacture					
CONTENTS OF THE DECLARATION	Indication of product processing					
BEGEARIATION	Information about the in-use conditions					
	Life cycle assessment results					
	Testing results and verifications					
The PCR review was conducted	ed by:	ASTM International				
		Chair: Francois Charron-Doucet				
		cert@astm.org				
This declaration was independently verified in accordance with ISO 14025 by Underwriters Laboratories		uBl				
□ INTERNAL		Wade Stout, UL Environment				
This life cycle assessment was independently verified in accordance with ISO 14044 and the reference PCR by:		Thomas Sprin				
		Thomas P. Gloria, Industrial Ecology Consultants				



Page 3 of 11

# APP-MODIFIED BITUMEN ROOFING MEMBRANE

**INSTALLATION: TORCH APPLIED** 

**According to ISO 14025** 

# **Participating Members**

The following ARMA members provided data for the product covered within this document:



CertainTeed www.certainteed.com



GAF www.gaf.com



Firestone Building Products www.firestonebpco.com



Johns Manville www.jm.com

## **Product Definition**

## **Product Description**

The low-slope roofing membrane included in this study consists of an atactic-polypropylene (APP)-modified bitumen cap sheet and a base sheet.

Component	Specification	Description
APP Cap Sheet	ASTM D6222, D6223, CSA A123.23	Polyester and/or fiberglass mat coated with polymer-modified asphalt and colored mineral granule surfacing
APP Base Sheet	ASTM D6222, D6223, D6509, CSA A123.23	<ul> <li>Polyester and/or fiberglass mat coated with polymer-modified asphalt</li> <li>A fine mineral matter may be applied as a surfacing or parting agent to both sides of the base sheets</li> </ul>

#### **Manufacturing Locations**

The components of the low-slope APP-modified bitumen roofing membrane are manufactured in the United States and/or Canada.

#### **Applications and Uses**

Low-slope roofing systems are installed on roofs with slopes less than 2:12. Low-slope roofing systems are primarily used to protect buildings and structures from the weather.

In addition to providing beauty, affordability and reliability, modified bitumen roof systems are trusted to protect against weather conditions, temperature extremes, impacts and foot traffic. Multiple layers of roofing materials including engineered reinforcements provide strength and durability. It is a versatile solution, able to adapt to many roof designs.





Page 4 of 11

APP-MODIFIED BITUMEN ROOFING MEMBRANE

INSTALLATION: TORCH APPLIED According to ISO 14025

# **System Description**

#### **Material Content**

Table 1 shows the input materials for APP-modified bitumen cap sheet and base sheet manufacturing, and the weight percentages of the components in the product system.

Table 1: Average material inputs for APP-modified bitumen cap and base sheet manufacturing

Material Inputs*	Weight Percentage in Individual Component				
APP-Modified Cap Sheet (53% of representative roofing system)					
Asphalt	37%				
Mineral granules	35%				
Mineral stabilizers	18%				
Atactic polypropylene (APP) polymers	5%				
Polyester mat	4%				
Sand	1%				
Polyolefin film	<1%				
Fire retardant (colemanite)	<1%				
Selvage edge film (LDPE)	<1%				
APP-Modified Base Sheet (45% of representative roofing	g system)				
Asphalt	51%				
Mineral stabilizers	27%				
Atactic polypropylene (APP) polymer	13%				
Fiberglass / Polyester mat	4%				
Sand	4%				
Polyolefin film	<1%				

<sup>\*</sup>Total system also includes weight of ancillary materials used during installation

#### **Manufacturing Process**

## **APP Cap Sheets**

Manufacture of APP polymer-modified bitumen cap sheets involves impregnating and coating a fiberglass or polyester mat with a polymer-modified asphalt. The polymer-modified asphalt is produced by mixing appropriate proportions of polymer, non-oxidized or lightly oxidized asphalt, and limestone or another suitable mineral stabilizer. An appropriate surfacing material is applied. APP cap sheets may use a colored mineral granule or fine mineral as surfacing. APP cap sheets may also utilize a polyolefin burn-off film on the back. The product is cooled, wound into rolls, and packaged for shipment.

# **APP Base Sheets**

Manufacture of APP polymer-modified bitumen base sheets involves impregnating and coating a fiberglass and/or polyester mat with polymer-modified asphalt. The polymer-modified asphalt is produced by mixing appropriate





# APP-MODIFIED BITUMEN ROOFING MEMBRANE

**INSTALLATION: TORCH APPLIED** 

**According to ISO 14025** 

proportions of polymer, non-oxidized or lightly oxidized asphalt, and limestone or another suitable mineral stabilizer. Fine mineral matter may be applied as a surfacing agent or as a parting agent to both sides of the base sheets. APP base sheets may alternatively utilize a polyolefin burn-off film on the back. The product is cooled, wound into rolls, and packaged for shipment.

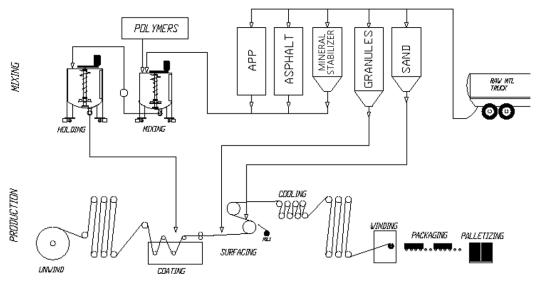


Figure 1: Modified bitumen sheet process diagram

## Installation

For this EPD, an APP-modified bitumen roofing membrane consists of one base sheet and one cap sheet. APP systems are most commonly installed using a propane torch. The roll is positioned and heated with the torch, causing the asphalt compound on the roll to melt and the parting film to burn off. The sheet is then slowly unrolled into liquid bitumen as the installer continues to heat the roll. A weighted roller follows the sheet to secure the seam. This process is used to install the base sheet and the cap sheet. Mineral granules are applied to the adhesive that has migrated out of the cap sheet seams to protect it from UV and for aesthetic reasons.

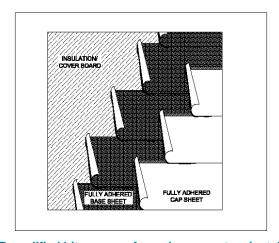


Figure 2: APP modified bitumen roof membrane system installation details





Page 6 of 11

APP-MODIFIED BITUMEN ROOFING MEMBRANE

INSTALLATION: TORCH APPLIED According to ISO 14025

The table below presents the installation details for the membrane. The effective coverage includes the required overlap of sheets while the scrap rate accounts for material wasted during installation. The VOC (non-methane) emissions associated with heating the asphalt for adhesion are calculated using the Area Source Category Method document on asphalt emissions (US EPA 2000). Information was not available on the direct emissions associated with burning the parting film, therefore this was not included in the study.

Table 2: Roofing system installation inputs and outputs, per 1 m<sup>2</sup>

	Weight of Material [kg / m²]	Effective Coverage [m² of Material / 1 m² of Roof]	Scrap Rate	Required Quantity of Material [kg / 1 m²]
Inputs				
Cap sheet	4.8	1.08	5%	5.43
Base sheet	4.1	1.08	5%	4.64
Flashing	0.10	N/A	10%	0.1
Mineral granules (at seams)	0.08	N/A	-	0.08
Propane	1.28 (MJ)	N/A	-	1.28 (MJ)
NMVOCs from torching	0.014	N/A	-	0.014
Outputs				
Installed System				9.77
Waste				0.49

# **End-of-Life**

At the end-of-life, the low-slope membrane is removed by manual labor, often with roofing shovels. The debris is collected and transported off-site via truck. The waste is brought to a landfill.

# Life Cycle Assessment – Product Systems and Modeling

#### **Declared Unit**

The declared unit of this study is 1 m<sup>2</sup> (10.8 ft<sup>2</sup>) of the installed roofing membrane. The associated reference flow (the quantity of material required to fulfill the declared unit) is 9.77 kg/m<sup>2</sup>.

#### Life Cycle System Boundaries

The life cycle study encompasses the cradle-to-gate production, construction, and end-of-life (EoL) stages of a torch applied low-slope APP-modified bitumen roofing membrane, including raw material extraction and processing, product manufacturing, and installation, plus material disposal at EoL. Transportation between stages is accounted for, including raw material transport to the manufacturing facility, finished product transport to the construction site, and transport of the roof system at EoL to the landfill. Use, maintenance, repair, or replacement of the roof system over a building's service life is not included in this evaluation. In addition, production, manufacture and construction of manufacturing equipment and infrastructure; repair and maintenance of the production system; energy and water use related to company management and sales; delivery vehicles and laboratory equipment; as well as maintenance and operation of support equipment are all outside of the scope of the study.





Page 7 of 11

## APP-MODIFIED BITUMEN ROOFING MEMBRANE

INSTALLATION: TORCH APPLIED According to ISO 14025

Pr	roduct Sta	age	Construct	tion Stage	Use Stage				End-of-L	ife Stage			
A1	A2	А3	A4	A5	B1	B2	В3	B4	B5	C1	C2	С3	C4
Raw materials supply	Transport	Manufacturing	Transport	Installation	Use	Maintenance	Repair	Replacement	Refurbishment	De-construction	Transport	Waste processing	Disposal
Х	х	х	Х	х	MND	MND	MND	MND	MND	Х	Х	Х	Х

MND = module not declared

## **Assumptions**

The analysis uses the following assumptions:

- Mineral granules can be made in a variety of colors, which affects the composition of the required mineral granule coating. White mineral granules were selected as a representative product for this study because the pigment used for white products, titanium dioxide, generally has a higher impact than other pigments; therefore, using white is a conservative assumption.
- Where a manufacturer was unable to calculate an average distance for the distribution of its final product from its facility, it provided a best estimate.
- Due to lack of data availability some proxy background data were used, specifically in the context of the geographical scope of the study.

### **Cut-off Criteria**

No cut-off criteria were applied in this study. All reported data were incorporated and modeled using best available LCI data.

## **Transportation**

Production-weighted averages for the transportation distances and modes of transport associated with each participating company are included for the transport of the raw materials to production facilities and the transport of the finished products to distribution centers. The transport of finished products from distribution center to the construction site and of waste from the construction site to landfill were each assumed to be 20 miles.

#### Temporal, Technological, and Geographical Coverage

**Temporal**: Primary data, collected from the participating ARMA member companies, is representative of the year 2012.

**Technological**: At least 75% of the production market is estimated to be represented within this study.

Geographical: The geographic coverage represented by this study is the United States and Canada, though some





Page 8 of 11

# APP-MODIFIED BITUMEN ROOFING MEMBRANE

INSTALLATION: TORCH APPLIED

According to ISO 14025

manufacturers source their raw materials from outside this region. Whenever US background data were not readily available, European data or global data were used as proxies, depending on appropriateness and availability. Results are presented as production weighted averages for the US and Canada.

## **Background Data**

The LCA model was created using the GaBi ts Software system for life cycle engineering, developed by thinkstep AG (previously PE INTERNATIONAL). The GaBi 2013 database provides the LCI data for several of the raw and process materials obtained from the background system. Secondary data, information from relevant literature, are from a range of sources between 1977 (asphalt oxidation information) and 2013.

## **Data Quality**

As the relevant foreground data is primary data or modeled based on primary information sources of the owner of the technology, no better precision is reachable within this product. Seasonal variations and variations across different manufacturers were balanced out by using yearly averages and weighted averages. All primary data were collected with the same level of detail, while all background data were sourced from the GaBi 2013 databases. Allocation and other methodological choices were made consistently throughout the model.

#### **Allocation**

As several products are often manufactured at the same plant, participating companies used mass allocation to report data since the environmental burden in the industrial process (energy consumption, emissions, etc.) is primarily governed by the mass throughput of each sub-process.

All packaging waste generated during installation, as well as 40% of the wooden pallets used for shipping of products, are assumed to be sent to landfill and the system credited with any avoided production of electricity generated from the combustion of landfill gas.

The impacts due to the use of any recycled materials during manufacturing come only from further processing required during the recycling process. Where in-house recycling is used to create other products, co-product allocation by mass is used and any additional processing steps required for use of the recovered materials are accounted for. It is conservatively assumed that all roofing materials disposed at EoL are sent to landfill. This will vary from job site to job site as some roofers may recycle metal components.

# **Life Cycle Assessment – Results and Analysis**

Environmental Product Declarations (EPDs) created under a different Product Category Rule (PCR) are not comparable. Additionally, EPDs based on a declared unit shall not be used for comparisons between products, regardless of the EPDs using the same PCR.

## **Use of Material Resources**

The material resource consumption associated with the installed roofing membrane is presented below for the production, construction, and EoL stages. Water consumption values are negative due to waste sent to landfill during installation and at EoL. A landfill introduces blue water to the watershed because it collects rainwater during its lifetime that is eventually released back into the ground water, therefore more blue water is coming out of the process than going in. Rainwater is not blue water and is therefore not included in the water consumption metric.



Page 9 of 11

# APP-MODIFIED BITUMEN ROOFING MEMBRANE

INSTALLATION: TORCH APPLIED According to ISO 14025

Table 3: Resource use results for each life cycle stage, per 1 m<sup>2</sup>

				•	
Impact Category	Units	Production (A1-A3)	Construction (A4-A5)	EoL (C1-C4)	Total
Renewable materials	kg	43.3	0.5	1.2	45.0
Nonrenewable materials	kg	15.7	1.1	2.3	19.1
Water consumption	L	63.2	-1.2	-21.4	40.6

## **Primary Energy by Life Cycle Stage**

The primary energy demand associated with the installed roofing membrane is presented below for the production, construction, and EoL stages. Results are given as higher heating value (HHV), per the PCR. Renewable energy is negative for construction due to the credit given for reusing pallets.

Table 4: Primary energy demand results for each life cycle stage, per 1 m<sup>2</sup>

Primary Energy	Units	Production (A1-A3)	Construction (A4-A5)	EoL (C1-C4)	Total
Nonrenewable fossil	MJ (HHV)	398	17.8	7.7	424
Nonrenewable nuclear	MJ (HHV)	8.3	0.2	0.2	8.7
Renewable (solar, wind, hydro, geo)	MJ (HHV)	7.1	-1.2	0.3	6.2
Renewable (biomass)	MJ (HHV)	1 x 10 <sup>-10</sup>	1 x 10 <sup>-5</sup>	5 x 10 <sup>-12</sup>	1 x 10 <sup>-5</sup>

# **Life Cycle Impact Assessment**

The environmental impacts associated with the installed roofing membrane are presented below for the production, construction, and EoL stages.

Table 5: Life cycle impact category results, per 1 m<sup>2</sup> (TRACI 2.1)

Impact Category	Units	Production (A1-A3)	Construction (A4-A5)	EoL (C1-C4)	Total
Global warming potential	kg CO2-eq	8.6	1.3	0.5	10.4
Smog creation potential	kg O₃-eq	0.4	0.2	0.04	0.7
Acidification potential	kg SO₂-eq	0.03	0.006	0.002	0.04
Eutrophication potential	kg N-eq	0.008	4 x 10 <sup>-4</sup>	3 x 10 <sup>-4</sup>	0.009
Ozone depletion potential	kg CFC-11 eq	6 x 10 <sup>-10</sup>	3 x 10 <sup>-9</sup>	1 x 10 <sup>-11</sup>	4 x 10 <sup>-9</sup>

#### **Waste Generation**

The waste generation associated with the installed roofing membrane is presented below for the production, construction, and EoL stages.

Table 6: Waste generation results, per 1 m<sup>2</sup>

Impact Category	Units	Production (A1-A3)	Construction (A4-A5)	EoL (C1-C4)	Total
Non hazardous waste generated	kg	1.0	0.5	9.8	11.4
Hazardous waste generated	kg	0.004	-9 x 10 <sup>-6</sup>	2 x 10 <sup>-4</sup>	0.004





Page 10 of 11

APP-MODIFIED BITUMEN ROOFING MEMBRANE

INSTALLATION: TORCH APPLIED According to ISO 14025

## **Additional Environmental Information**

#### **Reflective Roofs**

Reflective roofs are defined as roofing products with high solar reflectance. Many in the construction industry define "cool roofs" as roofing products with high solar reflectance and high thermal emittance. Asphalt-based products have the inherent property of having high emittance, regardless of their reflective properties. Asphaltic roof systems typically have thermal emittance values greater than 0.80. Reflectance is a deliberate product characteristic, and varies based on the surfacing used.

There are reflective roof options available for virtually any roof and any building. Because of asphalt roofs' longevity, asphalt-based products provide excellent value for homeowners and building owners by delivering superior durability and sustainability at reasonable cost.

Modified bitumen membranes provide options for varying levels of reflectivity. The reflectivity is related to the color of the modified bitumen membrane surface, surfacing material, or field applied coating. While reflective roofs are an increasingly popular roof option, they represent one of many approaches to help building owners and consumers reduce building energy use and address contemporary environmental concerns.

## **Individual Component Results**

The material resource consumption, primary energy demand, environmental impacts, and waste generation results associated with each individual component (excluding ancillary materials used during installation) of the roofing system are presented below for the production stage (A1-A3).

Table 7: Production stage (A1-A3) impact results for each system component, per 1 m<sup>2</sup> of individual component

Impact Category	Units	Base sheet	Cap sheet
Renewable materials	kg	21.0	17.3
Nonrenewable materials	kg	5.3	8.5
Water consumption	L	26.4	29.5
Nonrenewable fossil	MJ (HHV)	183	148
Nonrenewable nuclear	MJ (HHV)	3.8	3.5
Renewable (solar, wind, hydro, geo)	MJ (HHV)	3.1	3.2
Renewable (biomass)	MJ (HHV)	5 x 10 <sup>-11</sup>	6 x 10 <sup>-11</sup>
Global warming potential	kg CO <sup>2</sup> -eq	4.1	3.5
Smog creation potential	kg O³-eq	0.2	0.2
Acidification potential	kg SO <sup>2</sup> -eq	0.01	0.01
Eutrophication potential	kg N-eq	0.005	0.002
Ozone depletion potential	kg CFC-11 eq	3 x 10 <sup>-10</sup>	2 x 10 <sup>-10</sup>
Non hazardous waste generated	kg	0.5	0.4
Hazardous waste generated	kg	0.002	0.002





Page 11 of 11

## APP-MODIFIED BITUMEN ROOFING MEMBRANE

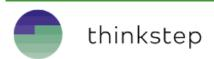
INSTALLATION: TORCH APPLIED

According to ISO 14025

## References

- ASTM (2014). "Product category rules for preparing an environmental product declaration for product group: Asphalt Shingles, Built-up Asphalt Membrane Roofing and Modified Bituminous Membrane Roofing." (http://www.astm.org/CERTIFICATION/DOCS/152.PCR ASTM Asphalt Roofing PCR 073114.pdf)
- LBP, University of Stuttgart and thinkstep GmbH, Leinfelden-Echterdingen (2013). GaBi 6 dataset documentation for the software-system and databases (http://documentation.gabi-software.com/)
- thinkstep (formerly PE INTERNATIONAL) (2015). "Life Cycle Assessment of Asphalt Roofing Systems:
   Cradle-to-grave LCAs of a steep-slope and four low-slope industry-average asphalt roofing systems."
- US EPA. "Area Source Category Method Abstract Asphalt Roofing Kettles." (2000). (https://www.epa.gov/sites/production/files/2015-08/documents/asphalt.pdf)

# LCA Development



The EPD and background LCA were prepared by thinkstep, Inc. (previously PE INTERNATIONAL).

thinkstep, Inc. 170 Milk Street, 3rd Floor Boston, MA 02109 info@thinkstep.com www.thinkstep.com

## **Contact Information**



**Asphalt Roofing Manufacturers Association** 529 14th Street, NW

Suite 750 Washington, DC 20045 Tel: (202) 591-2450

